

S S

2

200

200

200

200 a

200

S S

8

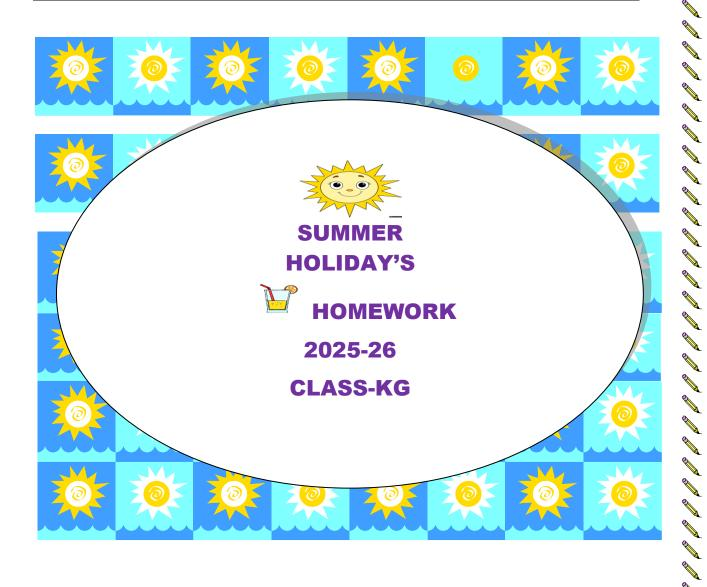
200

8

Q. J.

B.M. Bharti Model School

(A Senior Secondary School)
(Recognised and Affiliated to CBSE)
Majri, Delhi – 110081



STATE OF THE PARTY OF THE PARTY



DEAR PARENT'S

Greetings from B.M Bharti model School!

Vacations are the time when a child can get connected

with his/her parents in the best possible ways.

The bells

of the summer break are ringing and here is the opportunity to guide your ward to rediscover himself/

herself to participate in many educational activities at

home and explore his/her quest to learn, apart from exploring the world outside.



8

200

200

A STATE OF THE STA

S S

Q V

200

Q N

200

THINGS TO DO

- **EAT LOTS OF FRUITS.**
- > DRINK AT LEAST 4-5 GLASSES OF WATER.
- > EXERCISE DAILY.
- > GET UP EARLY IN THE MORNING.
- > WASH YOUR HANDS WITH SOAP BEFORE AND AFTER THE MEAL.
- > TAKE BATH DAILY.
- > SAY "PLEASE" AND "THANK YOU".
- > SAY "EXCUSE ME" AND "IM SORRY".
- > LEARN SHARING THINGS.

CONTENT

ENGLISH

- Learn and write Aa to Zz in cursive writing in holidays home work notebook (3 times)
- Learn and write sound of a and e in holidays home work notebook 10-10 words. (3 times)
- Learn vowels and consonants (page no.4)

✓ WORKSHEET

- 1. fill in the missing letter that's make a short of 'a' sound
- 2. word to picture matching.

MATHS

- Learn and write 1 to 100 counting in holidays home work notebook (3 times)
- Learn and write table of 2 in holidays home work notebook. (3 times)
- Write what comes after and between in holidays home work notebook.
 (3 times)

✓ WORKSHEET

- 1- Write the missing numbers
- 2- After numbers 1 to 100

EVS

- Learn and write any 8 parts of body name in holidays home work notebook (3 times)
- Learn and write any 8 animals name any in holidays home work notebook (3 times)
- Learn and write any 8 transport name any in holidays home work
- (3 times)

हिंदी

- अ से ज्ञ तक स्वर व व्यंजन अपनी गृह पुस्तिका में लिखो! (3 बार)
- दो, तीन व चार अक्षर वाले 10-10 शब्द याद करो व अपनी गृह पुस्तिका में लिखो! (3 बार)

√ कार्यपत्रिकाः • अक्षर जोडकर शब्द बनाना सीखें! नीचे दिए गए चित्रों के लिए सही शब्द लिखिए! बिना मात्रा के शब्दों से उचित रिक्त स्थान भरें! OF THE PARTY OF TH **DRAWING** Colour the MANGO picture in given worksheet. S S Colour the picture of the SUN in given work sheet. **ACTIVITY** 8 Make a beautiful collage of the given topics according to your roll number on 8 A3 size sheet: Animals (Domestic notation)Roll no 1 to 10 Transport (Land ♠, water ♣, air ☒)Roll no 11 to 20 Seasonal clothes (🛣 🖺 🏗)Roll no 21 to 3o

<u>NOTE</u>- ALL WRITTEN WORK SHOULD BE DONE IN HOLIDAYS HOME WORK NOTEBOOK.



Working with Phonics

Fill in the missing letter that makes the short a sound

Teach

c <u>a</u> t	Teach Signal Control of the Control
cp	e euchSimp
<u>r</u> t	
TeachSimple Vn	Teach
btable	chSimple
pn	00

A

S S

Visit Our Shop

Name:

CVC Words

Word to Picture Matching

net · ·



2

pen ·

pet ·



red \cdot

•



•



vet ·

•



web ·

•



- www.englishforkidz.com -

Name			
LACO LICE	 	 	_

Missing Numbers

STATE OF THE PARTY OF THE PARTY

S S

8

STORY OF THE PROPERTY OF THE P

S. Contraction

SAN TO SERVICE SAN TO

200

Fill in missing numbers on 100's chart

1	2	3		5	6		8		10
	12		14		16	17		19	
21		23		25			28		30
	32		34		36			39	
41		43	44	45		47	48		50
	52	53		55		57		59	60
61		63	64		66	67	68		
		73		75	76		78		80
81		83	84	85		87		89	
	92		94		96	97	98	99	

MathEasily.co	Name:	
Afte	er numbers 1 t	o 100
97	25	22
51	37	10
80	54	79
59	16	17
6	19	3
15	95	21
47	53	35
31	57	23
89	76	98
https://mat	heasily.com/numbers-b	efore-after.html

8

2

8

S S

2

ST.

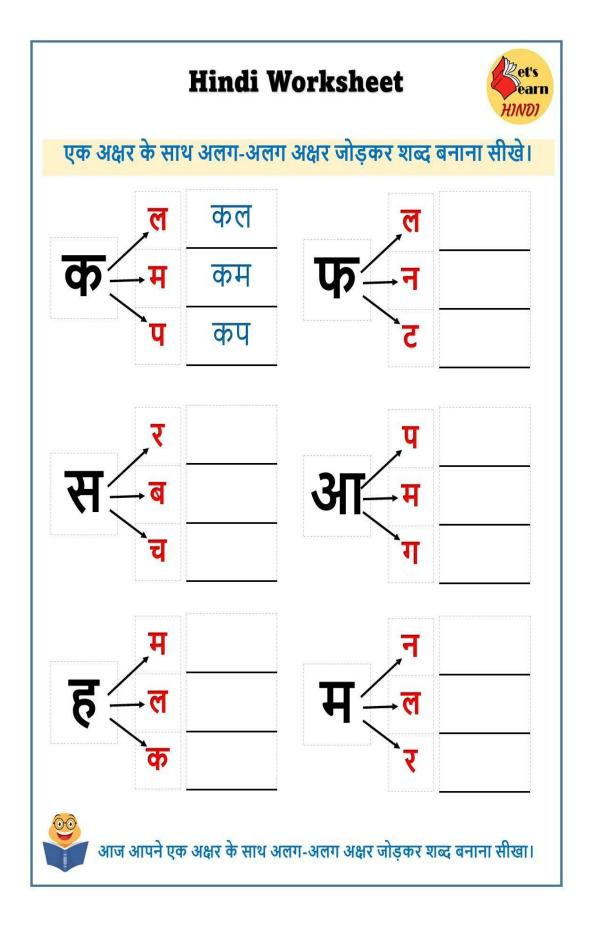
8 D

2 D

3/1

8

S S



8

200

S S

Q D

200


नाम (Name):

200 AD 20

STATE OF THE PARTY OF THE PARTY

कक्षा (Class):

नीचे दिए चित्रों के लिए सही शब्द लगाइए। Drag and drop the words for the pictures.



मगर	कमल	भवन	बटन
सड़क	मटर	नमक	शहद
कटहल	बरगद	अजगर	दमकल
अदरक	कसरत	बरतन	अचकन

BLIVEWORKSHEETS

नाम:

STATE OF THE PARTY Q D

200

तिथि:_

के शब्द

४ अक्षर वाले रिक्त स्थान भरें


























eduaakar.blogspot.com

DRAWING

WORKSHEET NO.1

RIVE

-MANGO □



WORKSHEET NO .2

− THE SUN <</p>

